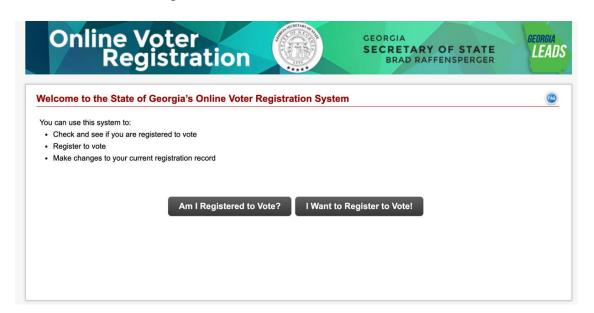
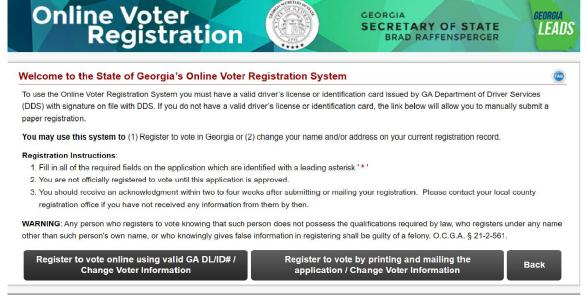


## **HOW TO REGISTER TO VOTE ONLINE**

- 1. Go to <a href="https://registertovote.sos.ga.gov/">https://registertovote.sos.ga.gov/</a>
- 2. Select "I Want to Register to Vote!"



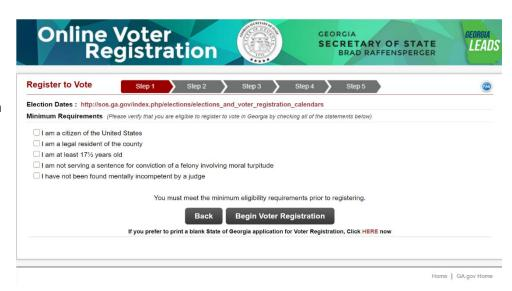
3. You must have a Georgia Driver's License or Georgia DDS Identification card in order to register online. Select "Register to vote online using valid GA DL/ID# / Change Voter Information."



Home | GA.gov Home



 If you meet the registration requirements, check each box and select "Begin Voter Registration."



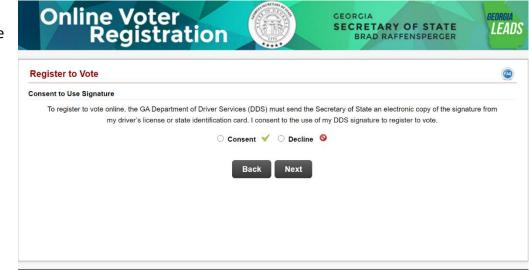
5. Next, choose "New Voter Registration," and select your county of residence. If you are not sure which county you are in, there is an option to search for county based on zip code. Then enter your last name, first name, middle or maiden name, suffix, date of birth, and Georgia driver's license number where indicated.





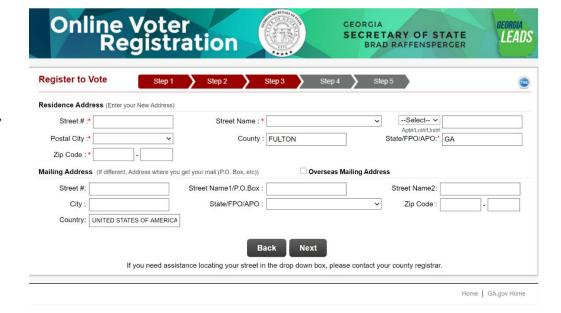
6. On the following page, consent to have your signature electronically submitted from the GA Department of Driver Services to the Secretary of State.

Select "Consent" and click next.



Home | GA.gov Home

7. Next, input your residence address. Important- If you receive your mail somewhere other than your residence, input a mailing address, too.

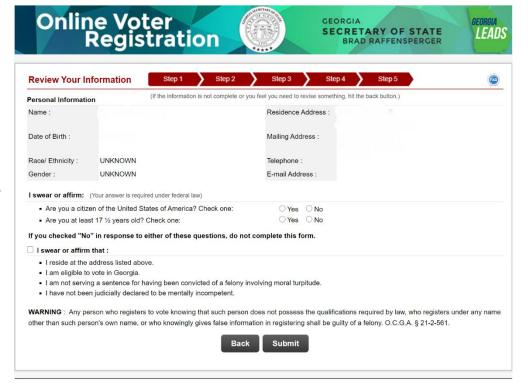




8. These questions are optional, but you should provide your cell phone and email address so that the county can easily contact you if there is an issue with your registration or, for instance, absentee ballot application.



 Review all of the information submitted to ensure that it is accurate. Re-affirm that you meet the minimum criteria required to vote in Georgia. Click "Submit."



10. It can take up to two weeks for the MVP page to reflect that a voter is registered to vote. Check your status in two weeks and contact the hotline if your registration remains incomplete.